# Boise State University 10<sup>th</sup> Day Enrollment Profile Spring 2009

## **Overall Enrollment**

## **Total Enrollment**

	Number
Total Students	18,963
Total Credit Hours	208,345
Total FTE	14,103

## Career (varies from SBOE definition of these categories)

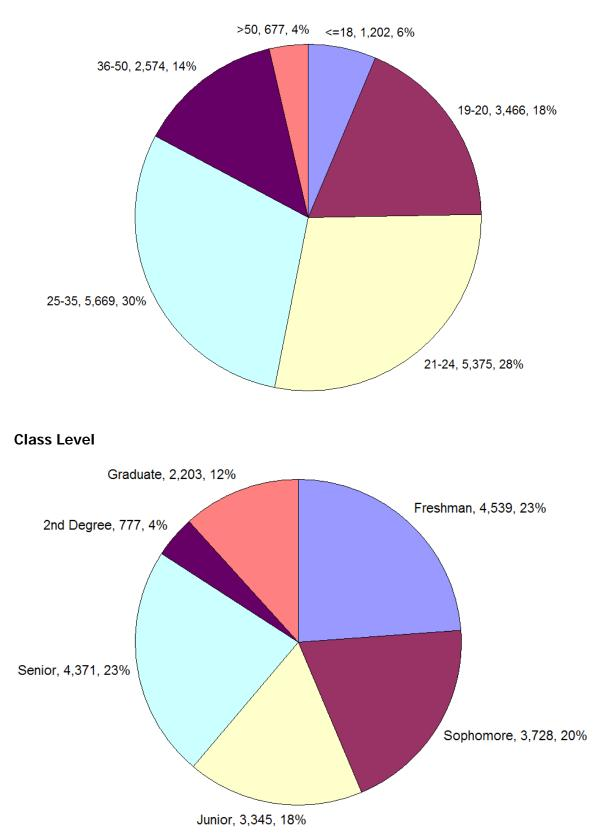
	Number	Percent
Undergraduate	15,593	82.3%
Graduate	2,203	11.6%
Applied Tech	1,167	6.1%

#### Gender

	Number	Percent
Female	10,088	53.2%
Male	8,776	46.3%
Undeclared	99	0.5%

Average Age

Group	Average Age
Undergraduate	26
Graduate	36
Applied Technology	31
Total Average Age	27



## Ethnicity

	Number	Percent
White	15,520	81.84%
Hispanic	1,127	5.94%
Asian American	693	3.66%
Black/African American	298	1.57%
Native American	193	1.02%
Pacific Islander*	34	0.18%
Did Not Respond	1,098	5.79%

\* New option after the October 2008 PeopleSoft Upgrade.

#### Citizenship

	Number	Percent
US Citizen	18,144	95.7%
Permanent Resident	461	2.4%
International	358	1.9%

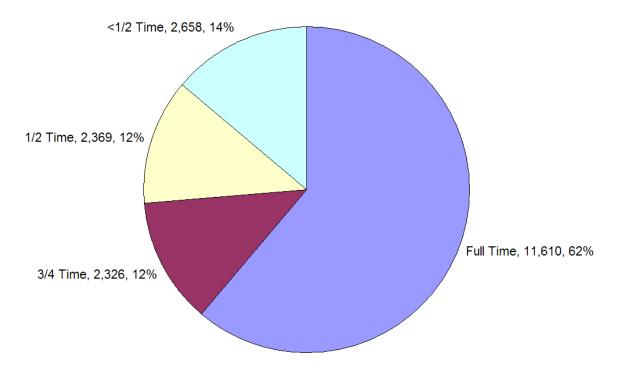
## Idaho Resident/Nonresident (based on official residency classification)

	Number	Percent
Resident	16,697	88%
Nonresident	2,266	12%

## Top States (from original permanent address)

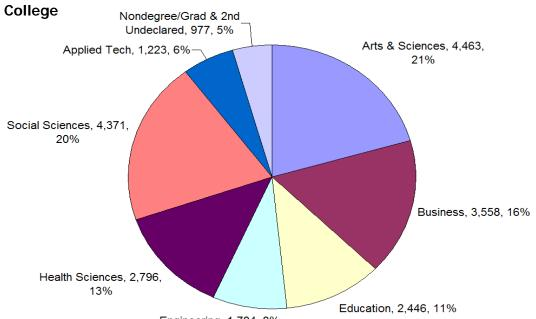
	Number	Percent
Idaho	16,009	85.8%
Oregon	423	2.3%
California	415	2.2%
Washington	391	2.1%
Nevada	163	0.9%
Montana	111	0.6%
Alaska	98	0.5%
Utah	97	0.5%
Texas	73	0.4%
Wyoming	69	0.4%
Colorado	65	0.3%
Arizona	64	0.3%
Total US States Represented	50	100%

## Credit Load



## Top Cities (from original permanent address)

	Number	Percent
Boise	7,611	40.27%
Meridian	1,525	8.07%
Nampa	1,284	6.79%
Eagle	662	3.50%
Caldwell	584	3.09%
Mountain Home	351	1.86%
Idaho Falls	325	1.72%
Kuna	322	1.70%
Twin Falls	307	1.62%
Emmett	185	0.98%
Pocatello	151	0.80%
Star	120	0.63%
Middleton	101	0.53%
Jerome	82	0.43%
Burley	80	0.42%
Hailey	79	0.42%
Payette	69	0.37%
Buhl	65	0.34%
Fruitland	65	0.34%
Parma	60	0.32%
McCall	59	0.31%
Weiser	57	0.30%
Wilder	54	0.29%
Rupert	52	0.28%
Blackfoot	51	0.27%



Engineering, 1,784, 8%

Headcount at Cam	ous Location (d	uplicative)

	Number
Boise	16,983
Electronic Campus	4,242
Gowen Field	980
Columbia HS	884
Canyon County	265
Micron	190
Mountain Home AFB	171
Twin Falls	165
Mountain Home HS	86
College of Western Idaho	85
Nampa HS	34
Lewiston	26
Meridian HS	21
Cour d'Alene	20

## **Credits Generated at Campus Location**

	Number	Percent
Boise	175,854	84.4%
Electronic Campus	18,015	8.6%
Columbia HS	4,111	2.0%
Gowen Field	3,645	1.7%
Canyon County	1,504	0.7%
Twin Falls	801	0.5%
Micron	801	0.4%
Mountain Home AFB	777	0.4%
Nampa HS	633	0.3%
College of Western ID	423	0.2%
Mountain Home HS	391	0.2%
Other	1,090	.5%