Boise State University 10th Day Enrollment Profile Fall 2009

Overall Enrollment

Total Enrollment

TOTAL ELITORITICITA	
	Number
Total Students	18,936
Total Credit Hours	214,613
Total FTE	14,537

Career (varies from SBOE definition of these categories)

	Number	Percent
Undergraduate	16,696	88.2%
Graduate	2,240	11.8%

Gender

	Number	Percent
Female	10,281	54.3%
Male	8,533	45.0%
Undeclared	122	0.7%

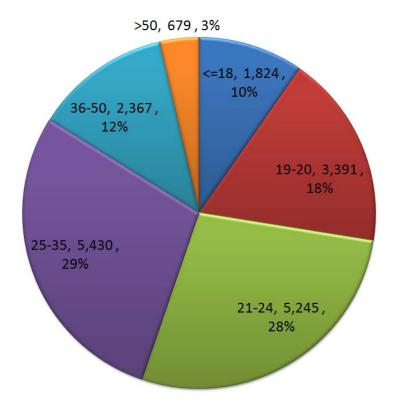
Average Age

Group	Average Age
Undergraduate	25.7
Graduate	35.6
Total Average Age	26.9

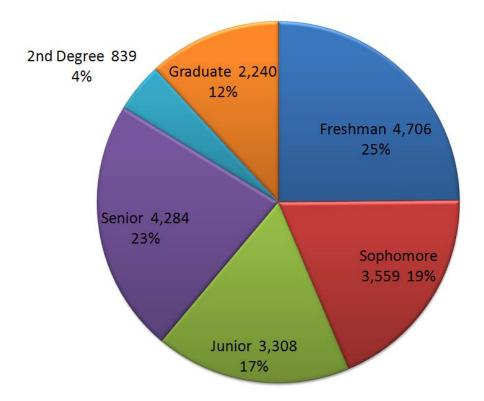
Degree vs. Nondegree Seeking

	Number	Percent
Undergraduate	15,999	84.5%
Degree Seeking		
Undergraduate	697	3.7%
Nondegree Seeking		
Graduate	1,922	10.1%
Degree Seeking		
Graduate	318	1.7%
Nondegree Seeking		

Age Distribution



Class Level



Ethnicity

	Number	Percent
White	15,197	80.3%
Hispanic	1,202	6.3%
Asian American	654	3.5%
Black/African American	361	1.9%
Native American	212	1.1%
Pacific Islander	70	0.4%
Did Not Respond	1,240	6.5%

Citizenship

_	Number	Percent
US Citizen	18,137	95.8%
Permanent Resident	427	2.3%
International	372	2.0%

Idaho Resident/Nonresident (based on official residency classification)

	Number	Percent
Resident	16,304	86.1%
Nonresident	2,632	13.9%

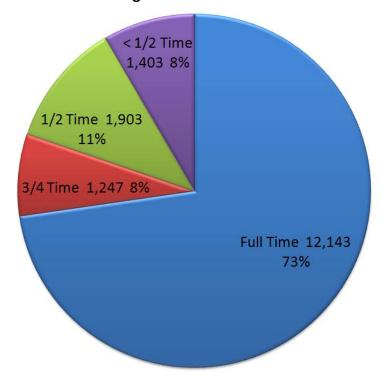
Top States (from original permanent address)

Top states (Hom original perm	Number	Percent
Idaho	15,594	82.4%
California	532	2.8%
Oregon	465	2.5%
Washington	465	2.5%
Nevada	196	1.0%
Alaska	110	0.6%
Montana	108	0.6%
Utah	101	0.5%
Colorado	80	0.4%
Texas	78	0.4%
Wyoming	71	0.4%
Arizona	65	0.3%
Total US States Represented	50	100%

Top Countries (from original permanent address)

	Number	Percent
United States	18,600	98.48%
India	34	0.18%
Japan	26	0.14%
Saudi Arabia	26	0.14%
Canada	24	0.13%
China	16	0.08%
Korea, Republic of	16	0.08%
Germany	11	0.06%

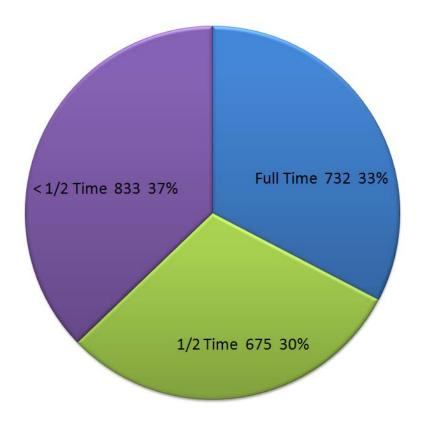
Credit Load - Undergraduate



Undergraduate Enrollment Status

Full Time: 12+
3/4 Time: 9 to 11
1/2 Time: 6 to 8
< 1/2 Time: 5 or less

Credit Load - Graduate



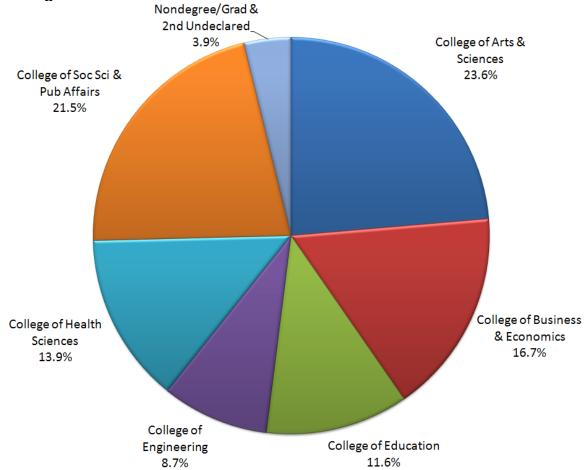
Graduate Enrollment Status

Full Time: 9+ 1/2 Time: 5 to 8 4 or less

Top Cities (from original permanent address)

	Number	Percent
Boise	7,265	38.37%
Meridian	1,525	8.05%
Nampa	1,195	6.31%
Eagle	635	3.35%
Caldwell	537	2.84%
Mountain Home	441	2.33%
Idaho Falls	341	1.80%
Twin Falls	315	1.66%
Kuna	312	1.65%
Emmett	197	1.04%
Pocatello	168	0.89%
Star	128	0.68%
Coeur d'Alene	111	0.59%
Middleton	93	0.49%
Jerome	90	0.48%
Hailey	78	0.41%
Fruitland	69	0.36%
Parma	68	0.36%
Post Falls	63	0.33%
Blackfoot	59	0.31%
Payette	59	0.31%
Sandpoint	59	0.31%
Buhl	58	0.31%
Lewiston	58	0.31%
McCall	54	0.29%





Headcount at Campus Location (duplicative)

	Number
Boise	17,063
Electronic Campus	4,696
Gowen Field	1,005
Columbia High School	926
Twin Falls	180
Mountain Home AFB	142
Micron	90
Mountain Home High School	73
Other	346

Credits Generated at Campus Location

	Number	Percent
Boise	183,758	85.62%
Electronic Campus	19,870	9.26%
Columbia High School	3,749	1.75%
Gowen Field	3,513	1.64%
Twin Falls	1,101	0.51%
Mountain Home AFB	632	0.29%
Micron	337	0.16%
Mountain Home High School	256	0.12%
Other	1,397	0.65%