Boise State University

10th Day Enrollment Profile

Fall 2001

Overall Enrollment

Total Enrolled

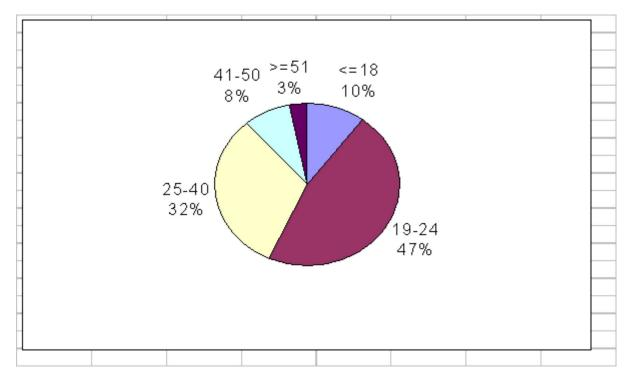
	Number	Percent
Total Students	17,161	100%
Total Credit Hours	179,328	100%
Total FTE	12,203	100%

Career

	Number	Percent
Undergraduate	14,428	84%
Graduate	1,614	9%
Applied Tech	1,119	7%

Gender

	Number	Percent
Female	9,373	55%
Male	7,769	45%
Undeclared	19	0%



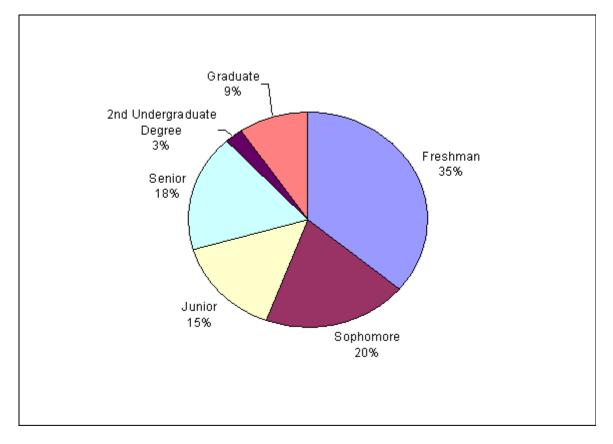
Age

Ethnicity

	Number	Percent
White	14,407	84%
Hispanic	844	4.9%
Asian American	399	2.3%
Black/African American	186	1.1%
Native American	172	1.0%
Did Not Respond	1,137	6.7%

Citizenship

	Number	Percent
International	264	1.6%
Permanent Resident	408	2.5%
US Citizen	16,456	95.9%



Class Level

Resident/Nonresident

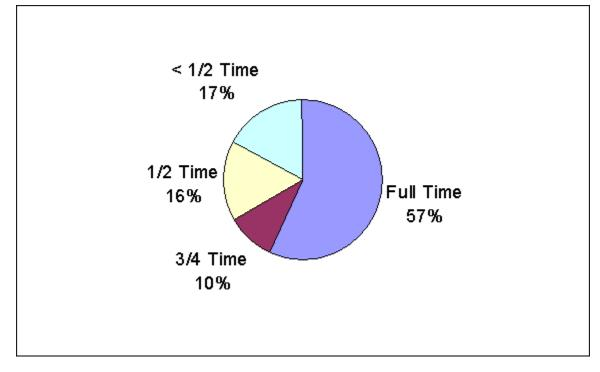
	Number	Percent
Nonresident	1.501	8.8%
Resident	15,660	91.2%

Top States (from original permanent address)

	<u> </u>	
	Number	Percent
v de la c	15,484	90.2%
Idaho		
	257	15.0%
Oregon		
	156	<1.0%
California		
	132	<1.0%
Washington		
	128	<1.0%
Nevada		
Montana	77	<1.0%
Alaska	45	<1.0%
Utah	42	<1.0%

Wyoming	38	<1.0%
Texas	36	<1.0%
Colorado	28	<1.0%
Arizona	25	<1.0%
		(0.00)
Total US States Represented	50	100%

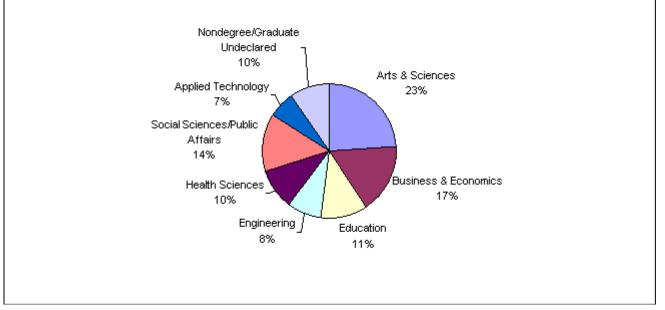
Credit Load



Attendance Status

	Number	Percent
Incoming Undergraduate		
New Freshman	2,247	13.1%
Transfer	1,017	5.9%
Transfer Readmit	148	0.9%
Readmit	1,275	7.4%
	123	0.7%
2 nd Undergraduate	43	0.3%
Concurrent HS		

Continuing Undergraduate		
	9,221	53.7%
Continuing		
	334	2.0%
Continuing 2 nd UG		
	20	0.1%
Continuing Conc. HS		
Incoming Applied Tech	565	3.3%
Continuing Applied Tech	555	3.2%
Incoming Graduate	509	3.0%
Continuing Graduate	1,105	6.4%
	47.404	4000/
Grand Total	17,161	100%



College

Top Cities

	Number	Percent
Boise	8,517	49.6%
Nampa	1,274	7.4%
Meridian	1,170	6.8%
Caldwell	630	3.7%

Eagle	398	2.3%
Kuna	314	1.8%
Mountain Home	262	1.5%
Idaho Falls	239	1.4%
Twin Falls	197	1.2%
Emmett	193	1.1%
Middleton	90	<1%
Jerome	84	<1%
Pocatello	81	<1%
Burley	67	<1%
Star	66	<1%
Rexburg	55	<1%
Mountain Home AFB	50	<1%
Hailey	48	<1%
Ontario	48	<1%
Rupert	45	<1%
Payette	45	<1%
McCall	44	<1%
Fruitland	43	<1%
Elko	43	<1%

Headcount at Campus Location

	Number	Percent
	15,688	
Boise		
	1,436	
Canyon County		
	985	
Internet-Related		
	554	
Gowen Field		
	178	
Mountain Home AFB		

	130	
Capital High School		
	138	
Twin Falls		
Telecourse	132	
Micron	119	
Cable TV	119	
St. Alphonsus	59	
Mountain Home High School	46	

Credits Generated at Campus Location

	NumberPercent	
	162,478	90.6%
Boise		
	7,959	4.4%
Canyon County		
	2,496	1.4%
Internet-Related		
	2,017	1.1%
Gowen Field		
	891	>1.0%
Mountain Home AFB		
Knowledge Network	764	>1.0%
	756	>1.0%
Twin Falls		
Telecourse	649	<1.0%
Micron	514	<1.0%
Cable TV	426	<1.0%
Capital High School	411	>1.0%
Capital High School	195	<1.0%
St. Alphonsus	100	►1.0 %
Mountain Home High School	180	<1.0%