#### **Boise State University**

# 10<sup>th</sup> Day Enrollment Profile

# Fall 2000

# **Overall Enrollment**

#### **Total Enrolled**

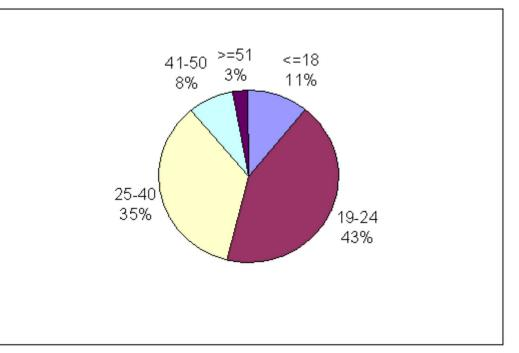
	Number	Percent
Total Students	16,459	100%
Total Credit Hours	170,238	100%
Total FTE	11,613	100%

#### Career

	Number	Percent
Applied Tech	946	9.45%
Graduate	1555	5.75%
Undergraduate	13958	84.80%

#### Gender

	Number	Percent
Female	9170	55.71%
Male	7224	43.89%
Undeclared	65	0.40%



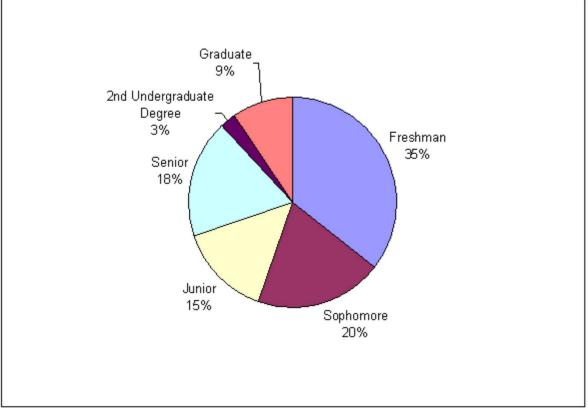
# Age

# Ethnicity

	Number	Percent
Asian American	429	2.61%
Black/African American	170	1.03%
Hispanic	747	4.54%
Native American	168	1.02%
White	13857	84.19%
Did Not Respond	1088	6.61%

#### **Citizenship**

	Number	Percent
International	232	1.41%
Permanent Resident	338	2.05%
US Citizen	15889	96.54%



#### **Class Level**

#### **Resident/Nonresident**

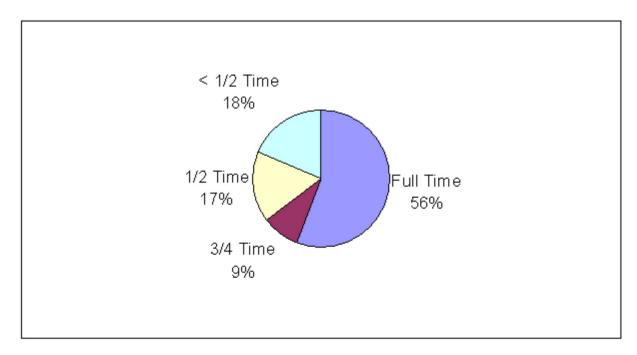
	Number	Percent
Nonresident	1547	9.40%
Resident	14912	90.60%

#### **Top States (from original permanent address)**

	 Number	Percent
	 14888	90.46%
Idaho		
Oregon	257	1.56%
	 160	<1.0%
California		
	153	<1.0%
Nevada		
	151	<1.0%
Washington	 	
Montana	63	<1.0%
Utah	 62	<1.0%
Alaska	48	<1.0%

38	<1.0%
34	<1.0%
30	<1.0%
50	100%
-	30

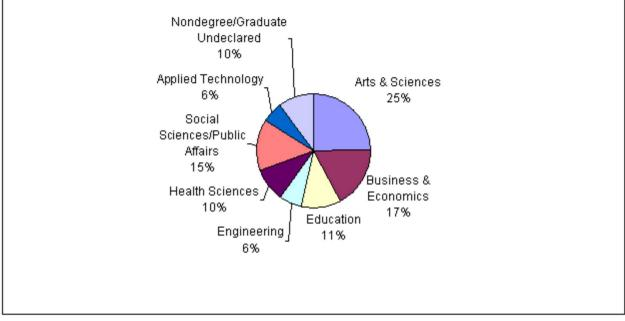
### **Credit Load**



#### Attendance Status

	Number	Percent
Incoming Undergraduate		
	2147	13.05%
New Freshman		
	1036	6.29%
Transfer		
	214	1.32%
Transfer Readmit		
	1241	7.54%
Readmit		
	100	0.61%
2 <sup>nd</sup> Undergraduate		
	26	0.16%
Concurrent HS		
Continuing Undergraduate		
	8932	54.27%
Continuing		

	10%
	10%
58 2	
58 2	
58 2	
	78%
88 2.	97%
64 2.8	82%
91 6.	63%
	00%



#### College

#### **Top Cities**

	Number	Percent
Boise	8610	52.31%
Nampa	1172	7.12%
Meridian	1108	6.73%
Caldwell	575	3.5%
Eagle	393	2.39%

Kuna 228 1.39%   Idaho Falls 219 1.33%   Emmett 187 1.14%   Twin Falls 174 1.06%   Mountain Home AFB 102 <1.0%   Middleton 96 <1.0%   Jerome 73 <1.0%   Burley 60 <1.0%			
Idaho Falls 219 1.33%   Emmett 187 1.14%   Twin Falls 174 1.06%   Mountain Home AFB 102 <1.0%   Middleton 96 <1.0%   Pocatello 85 <1.0%   Rexburg 63 <1.0%   Burley 60 <1.0%	Mountain Home	308	1.87%
Emmett 187 1.14%   Twin Falls 174 1.06%   Mountain Home AFB 102 <1.0%   Middleton 96 <1.0%   Pocatello 85 <1.0%   Jerome 73 <1.0%   Burley 60 <1.0%	Kuna	228	1.39%
Twin Falls 174 1.06%   Mountain Home AFB 102 <1.0%   Middleton 96 <1.0%   Pocatello 85 <1.0%   Jerome 73 <1.0%   Rexburg 63 <1.0%   Burley 60 <1.0%	Idaho Falls	219	1.33%
Mountain Home AFB 102 <1.0%   Middleton 96 <1.0%   Pocatello 85 <1.0%   Jerome 73 <1.0%   Rexburg 63 <1.0%   Burley 60 <1.0%	Emmett	187	1.14%
Middleton 96 <1.0%   Pocatello 85 <1.0%   Jerome 73 <1.0%   Rexburg 63 <1.0%   Burley 60 <1.0%	Twin Falls	174	1.06%
Pocatello 85 <1.0%	Mountain Home AFB	102	<1.0%
Jerome   73   <1.0%	Middleton	96	<1.0%
Rexburg   63   <1.0%	Pocatello	85	<1.0%
Burley   60   <1.0%	Jerome	73	<1.0%
	Rexburg	63	<1.0%
Star 59 <1.0%	Burley	60	<1.0%
	Star	59	<1.0%
<b>Rupert</b> 53 <1.0%	Rupert	53	<1.0%
<b>Elko</b> 50 <1.0%	Elko	50	<1.0%
McCall 48 <1.0%	McCall	48	<1.0%

# Headcount at Campus Location

neadcount at campus	Eccutio	Location		
	Number	Percent		
	15054			
Boise				
	1070			
Canyon County				
	465			
Internet-Related				
	461			
Gowen Field				
	193			
Mountain Home AFB				
	166			
Capital High School				
	127			
Twin Falls				
KAID TV	132			
Micron	107			
WBS Cable	52			

St. Alphonsus	44	
Mountain Home High School	41	
Skyview High School	21	

#### **Credits Generated at Campus Location**

	Number	Percent
	157000	92.35%
Boise	157200	92.35%
	5826	3.42%
Canyon County		
	1595	<1.0%
Internet-Related	1772	<1.0%
Gowen Field	1773	< 1.0 /6
	948	<1.0%
Mountain Home AFB		
Canital III ak Cakaal	540	<1.0%
Capital High School	660	<1.0%
Twin Falls	000	\$1.070
KAID TV	446	<1.0%
Micron	425	<1.0%
WBS Cable	223	<1.0%
St. Alphonsus	140	<1.0%
Mountain Home High School	80	<1.0%
Skyview High School	83	<1.0%